








The Puerto Rico Chamber of Commerce, Birling Capital Advisors, LLC and El Nuevo Día present

Conference ECONOMIC IMPACT **CDBG-DR PUERTO RICO** Hon. Fernando A. Gil Enseñat **Secretary Department of Housing**

















\$228.8 million loss in agricultural production and infrastructure

\$547 million loss in tourism revenues



-4.35% avg. private payroll in the 3 months after María

-1.27% avg. manufacturing payroll in the 3 months after María



527,000 households with property damage reported to FEMA

197,000 renter households with personal property damage reported to FEMA



EDUCATION

38-44 schools closed permanently due to structural damage



SOCIAL

90% of 1.23 million households applied for social services assistance

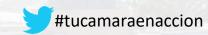


HEALTH

5/16 Health Department outpatient clinics damaged

20/92 federally qualified health centers damaged









ACTION PLAN

\$1.5 BILLION

RESPONSE TO NOTICE **FEBRUARY 9TH**

ACTION PLAN APPROVED JULY 29TH

> **GRANT AGREEMENT PENDING**

PROGRAMS ARE NOT YET LAUNCHED, SINCE THERE IS NOT A **GRANT AGREEMENT**

NO APPLICATION PERIODS ARE OPEN YET

KEY DRIVERS

IMMEDIATE HOUSING ASSISTANCE **URGEN NEEDS OF MOST VULNERABLE ECONOMIC STIMULUS** GOVERNMENTAL FRAMEWORKS FOR **LONG-TERM RECOVERY**

ACTION PLAN 1ST AMENDMENT

\$8.2 BILLION

APPLICABLE DATE AUGUST 20TH

DRAFT NOTICE AUGUST 8TH

PROVIDES GUIDANCE ON HOW \$8.22 BILLION MAY BE SPENT

> SUBMTTAL TO HUD **NOVEMBER 18TH**

SUBSTANTIAL AMENDMENT TO **ACTION PLAN OUTLINES PROPOSED ACTIVITIES**

ALLOWS FOR ROBUST OUTREACH AND ENGAGEMENT

ISLAND-WIDE COMMUNITY CONVERSATION 30-DAY PUBLIC COMMENT PERIOD

FUTURE ACTION PLAN AMENDMENTS

RELATIVE TO FUTURE REGISTER NOTICE

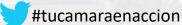
> **POWER GRID** ~\$1.9 BILLION

MITIGATION FUNDS \$8.3 BILLION

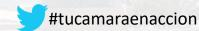
\$19.9 **BILLION ESTIMATED TOTAL**











3rd PROMESA Conference

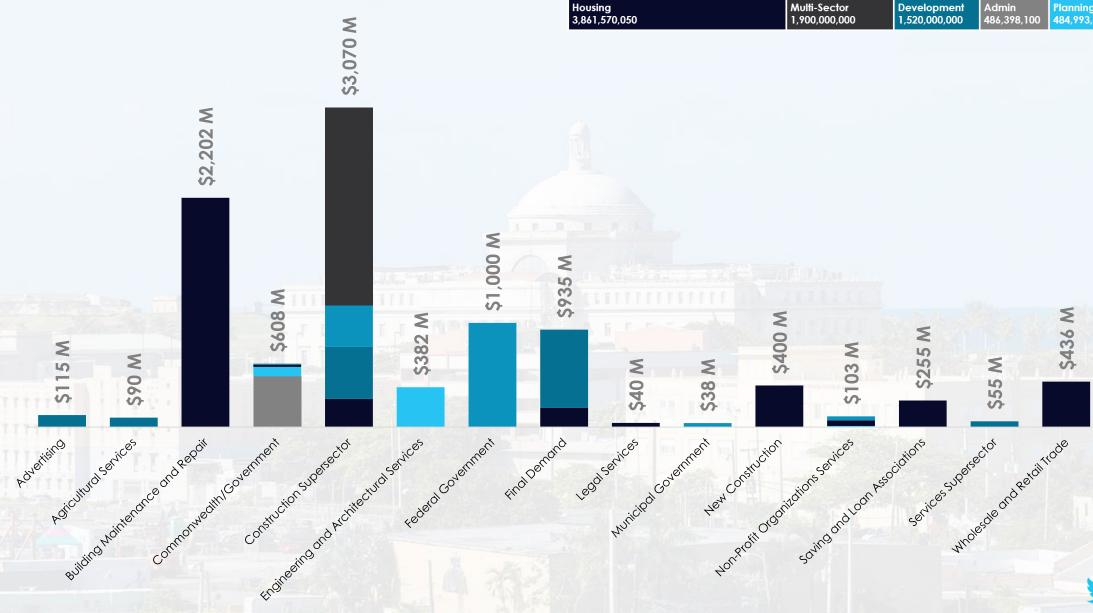
Multi-Sector

Economic Development 1,520,000,000

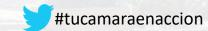
Admin

Infrastructure 1,475,000,000

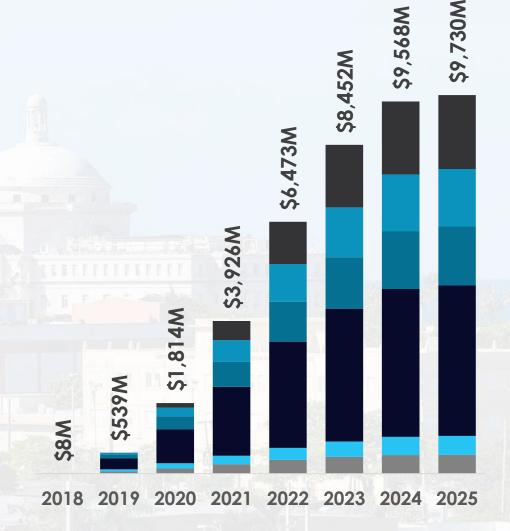
Planning 484,993,850



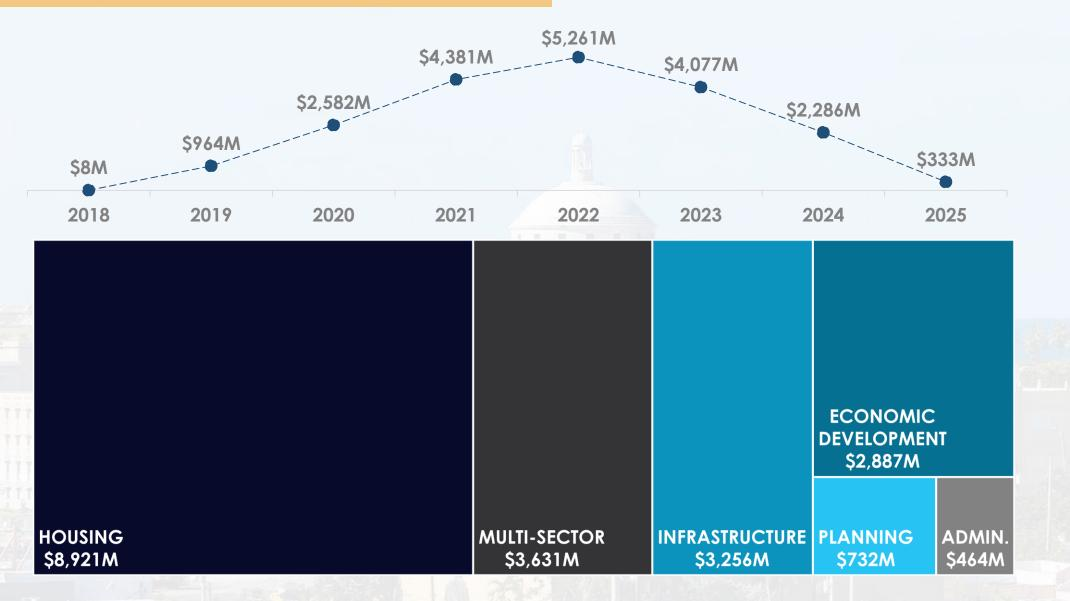




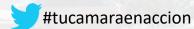








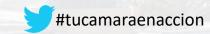




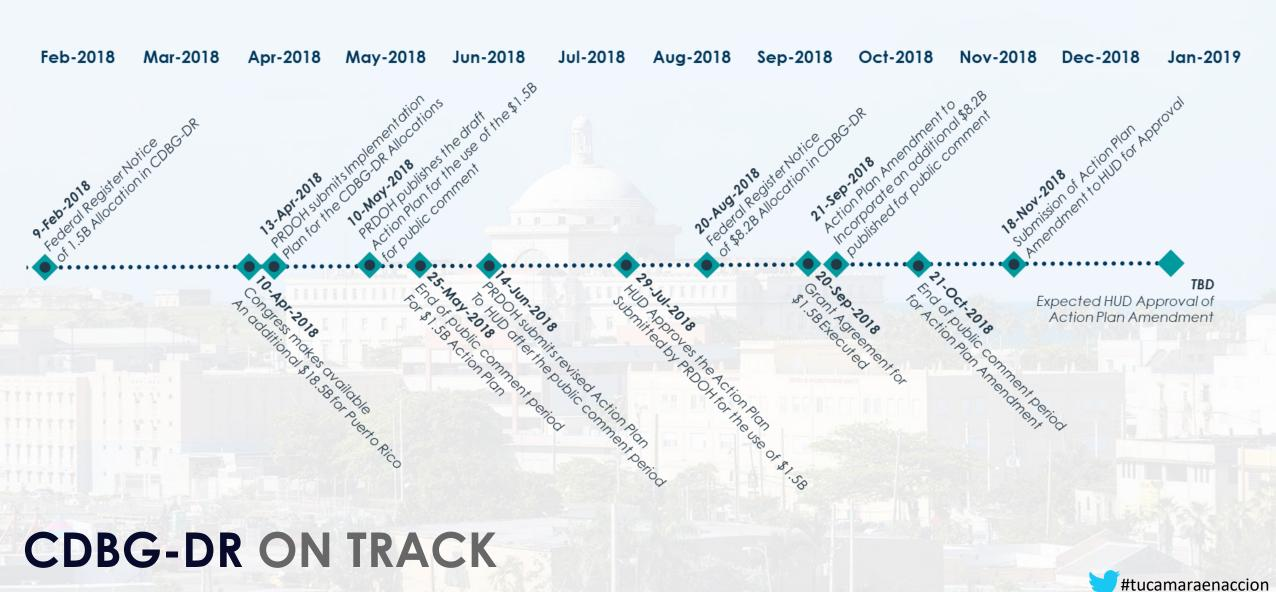
REGION	MUNICIPALITY	HOUSING	ECONOMIC	INFRASTRUCTURE	MULTI-SECTOR	TOTAL
NORTH	Manatí	6,321	1,097	1,550	1,809	10,777
	Arecibo	3,947	1,252	1,246	1,360	7,805
SOUTH	Ponce	7,509	3,541	3,438	3,229	17,717
EAST	Fajardo	2,669	1,143	894	1,009	5,715
	Guayama	3,575	6,712	1,111	2,571	13,969
	Humacao	4,842	2,351	2,867	2,319	12,379
WEST	Aguadilla	3,038	3,299	1,940	1,942	10,219
	Mayaguez	2,680	4,488	3,106	2,566	12,840
METRO	San Juan	18,990	14,724	9,517	9,836	53,067
CENTRAL	Caguas	6,234	2,195	2,748	2,465	13,642
	Cayey	1,927	489	932	745	4,093
Total by Program Type		61,732	41,291	29,349	29,851	162,223
Planning and	l Administration					29,526

Total 191,749





















www.camarapr.org

#tucamaraenaccion